

DEUTA AMERICA Corp.

5547 A1A South · Suite 111 · Saint Augustine, FL 32080 Phone: + 1 904-429-7910

info@deuta-america.com · www.deuta-america.com

Please mail inquiries or purchase orders to: blake.kozol@deuta-america.com

DEUTA – The Home of Trust-Technology:









lconTrust®

SignalTrust®

ouchTrust®

SelectTrust®

I

DEUTA America Corp. | 5547 A1A South | South · Suite 111 | Saint Augustine, FL 32080 | USA | Phone +1904-429-7910 | E-Mail: info@deuta-america.com | www.deuta-america.com Represented by the Managing Directors: Mr. Blake Kozol and Mr. Anders Molne | Pictures and articles including any other contents printed in the brochure are proprietary.

The reprint, copy, distribution as well as any other actions violating the copyright are subject to prior written authorization by DEUTA America Corp.

The information contained in this brochure are of general information purposes only representing examples of our standard products. The information contained in the brochure does not constitute any guarantee for technical data or features. DEUTA-WERKE GmbH checked the information carefully, however, it assumes no liability for the timeliness, correctness and completeness or quality of the provided information. Required special features are subject to separate individual agreement on the purchase of a product. Only variations of the pictured standard products agreed on the purchase are decisive.

The state of products pictured and described in this brochure corresponds with that on the final editing, however, DEUTA-WERKE GmbH reserves the right to make changes in the meantime.

The names DEUTA REDBOX®, IconTrust®, SelectTrust®, SignalTrust® and Touchtrust® are registered trademarks of DEUTA-WERKE GmbH. IconTrust® and SelectTrust® are patented inventions owned by DEUTA-WERKE GmbH. Without prior written consent of DEUTA-WERKE GmbH the use of trademarks and patents is not allowed.

DEUTA Trust-Terminals

The worldwide leading solution for ERTMS/ETCS & Baseline 3 & Maintenance

1 1 1 1 1 1 1 1 1

Safe display - safe input





_2016_EN

IconTrust® - You can Trust.

2 DEUTA MFTs for **ERTMS/ETCS Baseline 3.4 – Subset-091**DEUTA MFTs for **ERTMS/ETCS Baseline 3.4 – Subset-091**

»DEUTA Trust Terminals

The No. 1 worldwide for driver's cab displays«

DEUTA

Trust technology:

- + Generic expertise up to SIL 3
- + Safe input and output
- + Software and hardware from a single source
- + Integrated Trust technology
- + Cost-efficient validation
- + Easy assessment of application changes
- + Cost-efficient
- + Many successful project references with component and system expertise

With the commencement of the new Subset-091 Issue 3.3.0 release, focus has been placed for the first time on the mandatory specification of the Driver Machine Interface (DMI) as Safety Integrity Level (SIL) component as part of Baseline 3 and its "Safety Requirements for the Technical Interoperability".

The requirement of Subset-091 regarding the monitoring of safe **display and input areas on a** touch panel is fulfilled by **lconTrust** on the DEUTA Multi-Functional Terminals. IconTrust detects representation errors of an unsafe PC system and differentiates between the safety-related input areas on the TFT. The therein contained **SelectTrust function** checks the activation or release of the touch area, or the single or continuous transmission of the activation. The technology thus complies with the requirements of Subset-091 through a safe, flexible and cost-efficient fully solution.

DEUTA-WERKE is a pioneer of the proven and safe representation of Driver Machine interfaces. For 5 years DEUTA has been supplying Multi-Functional Terminals with an validation proof of safety.

DEUTA as sole provider offers the combination of highlyavailable redundant displays, safe SIL 3 display and SIL 2 input.



MFT R8/2

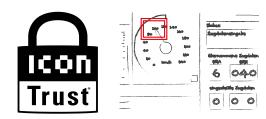
»DEUTA Trust Technology

Safe hardware and software from a single source«

IconTrust® – for safe display

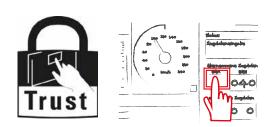
IconTrust monitors **dedicated areas on the TFT panel** and differentiates **between safety related and non safety related information**.

IconTrust uses a safe computer to transmit the safe data to the panel PC. This is where the data are processed and displayed. IconTrust monitors the represented screen areas on the TFT display and transmits the protocol back to the safe computer. Comparison occurs in the safe computer, e.g. in the EVC (European Vital Computer).



SelectTrust® – for safe input

SelectTrust is worldwide the first technology which demonstrably **secures** the safe manual input of information via touch screen. The entry position and the visualization at this position are checked in the functional safe SelectTrust solution. Only in case of total correctness the functional safe entry action will be transmitted to the safe computer.



Independent and cost-effective solutions

Along with IconTrust, SelectTrust provides a cost-effective solution for safety considerations and proof of compliance with current safety requirements. Both monitoring systems work fully decoupled from the display function and operating function making them unique in their mode of operation.



IconTrust is an
economical and safe
solution which meets
today's and tomorrow's
safety standards in
railway traffic.
Even up to SIL3
already today!

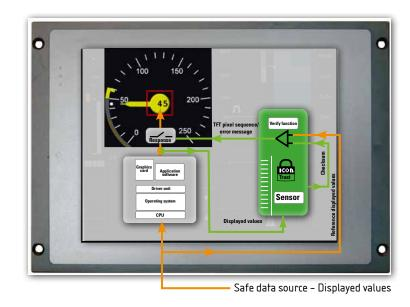
The patented SelectTrust technology monitors SIL related input areas of the DMI.

DEUTA AMERICA

| 4 DEUTA MFTs for ERTMS/ETCS Baseline 3.4 – Subset-091 DEUTA MFTs for ERTMS/ETCS Baseline 3.4 – Subset-091 5

»IconTrust®

Infinite control up to SIL 3«



) IconTrust®

The independent monitoring unit guarantees that only correct display values are represented.

IconTrust Technology:

IconTrust is realized through economical components available long-term.

IconTrustGenericPlus: already evaluated in many projects up to SIL 3. IconTrust monitors predefined areas on the TFT display. IconTrust analyses the displayed image there and compares the image data with the value of the original input variable. In the event of deviations IconTrust triggers a safety-oriented response.

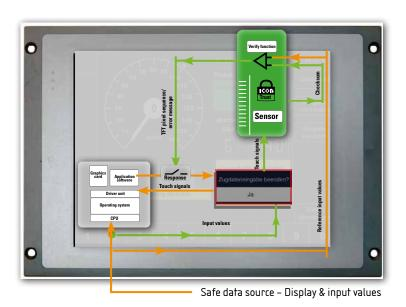
IconTrust is independent of the chosen computer architecture.

In the IconTrustGenericPlus model, a project specific and time saving SIL expertise is possible. IconTrustGenericPlus has already been evaluated successfully in many projects up to the safety level SIL 3. Obsolescence and device modifications can be recertified with acceptable expenditure.

In the non safety related display zones, **customer- or project specific software adaptations are possible without re-evaluation.** In the safety related areas, adaptations are easily mastered with the IconTrust IVEN configuration tool.

»SelectTrust®

Ensuring correct touch input«



SelectTrust®

SelectTrust is worldwide the first technology to demonstrably **ensure correct manual input** of information via touch screen.

This technology is invisible to the operator: A graphical control element displayed on the TFT display is selected and touched. **SelectTrust uses IconTrust to select that activated control element,** assigns it a signature and transmits the corresponding checksum to the safe computer. There the information of the "classical" touch event is compared with the SelectTrust signatures on the basis of the previously defined reference tables. This **ensures the reliability of the information.** SelectTrust and IconTrust monitors only the customer defined safety related areas.


SelectTrust
Technology:
Patented safety at
the touch screen.

Together with
IconTrust, **SelectTrust**offers a cost-efficient
solution method for the
assessment or
verification of current
safety requirements.

DEUTA AMERICA

6 DEUTA MFTs for ERTMS/ETCS Baseline 3.4 – Subset-091 DEUTA MFTs for ERTMS/ETCS Baseline 3.4 – Subset-091 7

»IVEN - makes SIL display configuration easy«



There will always be new CENELEC requirements and additional customer requests. **Safety related changes and new configurations** of the monitoring areas can be configured specific to project with the IVEN engineering tool and prepared for the expertise.

IVEN offers a preview of the configured monitoring areas and checks the configuration for consistency. In the process, IVEN records all process values with the corresponding screen photo, transfers the configuration to the IconTrust module and automatically generates a PDF validation report as direct documentation for the expertise.

IVEN configuration, diagnostic & test

Define

- configuration of SIL related monitoring areas and dialog boxes
- definition of basic parameters (resolution, error counter behavior, etc.)

Automatically record

 determine and record the checksums for all permitted graphical elements

Programming

· upload the configuration to the IconTrust board

Documen

• automatically generation of a PDF validation report as documentation for the expertise

Testing

DEUTA AMERICA

· diagnosis of communication and hardware with detailed error output

Users can continue to use existing application software with the IconTrustSelect concept.
IconTrustSelect works independently of operating systems, programming tools, programming language and libraries. There is no restriction on certified software tools or strictly regulated coding rules.

With IVEN our customers can configure the safety related input and display areas.

DEUTA Hardware and Software Engineers are experts in the field of Functional Safety Engineering and make the latest SIL technologies applicable for any individual terminal solution.

Upon request DEUTA-WERKE can supply the displays, including the application software, with a safety certificate and other approvals.

»TSI-compliant application software«

The DMI forms the stable basis for the safety functions and is an essential part for vehicle interoperability.

In the ERA ERTMS 015560 Ver. 3.4.0, the input and output behavior of the DMIs for Baseline 3 is strictly standardized. The DEUTA software designers are acutely aware of the requirements down to the pixel and develop standards compliant applications for their Multi-Functional Terminal from design to SIL validation for PZB and ETCS.

Upon request you can use the DEUTA communication protocol – developed and evaluated up to SIL 3 – or we will implement your specified protocol.





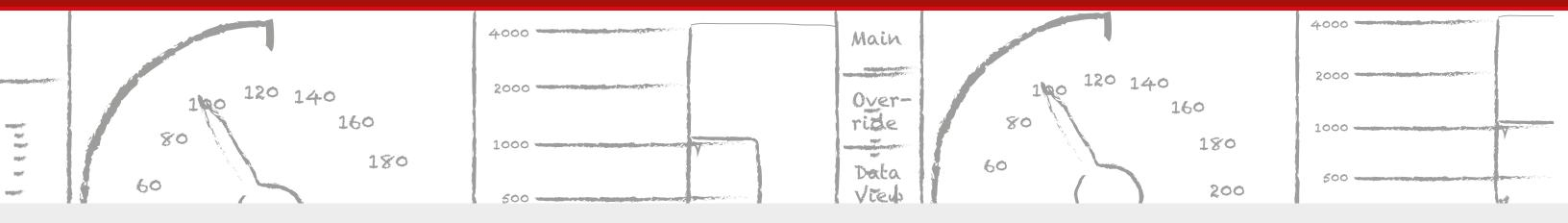






DEUTA also supports national train protection systems – integrated in ETCS such as the shown PZB interface.

8 DEUTA MFTs for **ERTMS/ETCS Baseline 3.4 – Subset-091** DEUTA MFTs for **ERTMS/ETCS Baseline 3.4 – Subset-091** 9



What needs to be considered for a safe display and touch input?

- Errors and obsolescence in modern complex computer cores, caches, graphic units, etc. need to be mastered
- Errors have to be assessed in operating systems and complex software and checked and documented at great cost.

 Changes make elaborate verification efforts and impact analyses necessary.
- The position of the touch input must be safely acquired and the input unit must be diagnosed. If not all error states can be diagnosed and a higher safety level is required, then position acquisition must occur redundantly.
- The project specific resource use (time and money) should be kept as low as possible.
- The safely imaged representation at the input position is required. It has to be assured that the representation is appropriate for the triggered input function. For that reason, a safe display is always necessary for a safe input.
- Input safety for operating systems depends on the safety functions:
- Safe starting of an actuator
- Safe stop / safe release
- Emergency stop function

What does Subset-091 define?

As part of Baseline 3, the Subset-091 defines the European wide uniform standardization of the ETCS application, whereby for the first time the safe display and input of information is prerequisite for compliance with ergonomic and safety oriented specifications.

For the producers of Driver Machine Interfaces for ETCS vehicles this means that their terminals must comply with a Safety Integrity Level of at least SIL 2 on the basis of a Tolerable Hazard Rate of 7.4 * 10⁻⁷. Railway vehicles and train protection manufacturers justifiably expect SIL 3 from DMI producers already now in order to comply with the higher safety requirements in future.

Display and input behavior of the DMI are strictly standardized in the Subset-091. The response time after input and the representation of graphical objects is limited to 20 ms. The probability of incorrectly entering vehicle data and parameters must be minimized for the driver. Here, too, there is a standard time value: The DMI for data entry must be available within 60 seconds from out of standby mode. In the process it must be ensured that the locomotive driver can carry out his work quickly and error free at all times without unnecessarily increasing the complexity of the overall system. It should be possible to read and understand every message on the DMI within the shortest time possible.

»SIL 3 - The cost side«

A SIL 3 DMI of the latest generation does not generally cost more than a SIL1 terminal. For the macroeconomic assessment, not only the acquisition costs of the DMI but also the future security and the follow-up costs-must be considered. A modern, cost-optimized DMI concept ensures that changes in the software application and the DMI hardware will not affect each other. The advantage is obvious: Irrespective of hardware discontinuations during a DMI life cycle, the safety assessment will retain its validity.



DEUTA AMERICA

DEUTA AMERICA